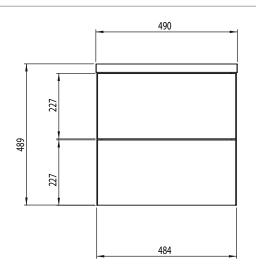
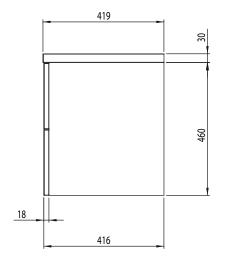
Technical Data Sheet

TAVISTOCK

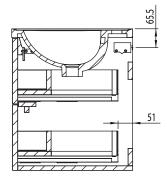
CADENCE 500mm Wall Mounted Unit

Whats in the box: 1x CA500W.X + Fixings





*Reference basin TDS for further info



Diagrams not to scale All dimensions in mm tolerance of +/-5mm

Materials

Carcass: 18mm MFC or Painted MDF Fascia Components: 18mm MFC or Painted MDF

Dimensions are subject to change, customers are advised to measure actual product before commencing installation. *Fixing point dimensions are for guidance only/the positions of wall fixing must be checked when product is received.

Extra Dimensions

Internal Drawer Depth - Front to Back: Internal Drawer Height: Internal Drawer Width: Drawer Cut Out (W&D): Hanger Centres:

327mm 70mm 406mm 204mm x 243mm 731mm

FAQs

Q: How big is the plumbing void at the back of the furniture? A: 51mm Q: Are the handles fitted? A: No, handles need fitting. Q: Are the runners soft close? A: The runners are both soft close and quick release. Q: How deep is the unit when the drawers are fully open? A: Approx. 780mm including handle. Q: Can the drawers be adjusted? Q: What is the interior finish of the unit? A: The unit interior finish is dark grey. Q: Why wont the basin fit on the furniture?

A: The drawers can be adjusted as detailed in the supplied instructions.

A: Make sure the silicone strip has been fixed to the underside of the basin before installing if using a ceramic basin. *See image below*



NOTE: Colours unique to Tavistock - No RAL Code available